EARLY CHILDHOOD DEVELOPMENT



Rwanda

Countdown to 2030

Women's, Children's & Adolescents' Health

Demographics

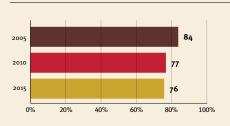
Population	12,952,209
Annual births	397,657
Children under 5	1,885,105 (15%)
Under-five mortality	34/1,000

Threats to Early Childhood Development

Maternal mortality	248/100,000
Low birthweight	8%
Child poverty	68%
Violent discipline	no data

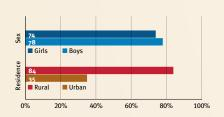
6%
10%
37%
35%

Young children at risk of poor development

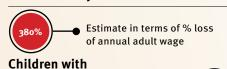


At risk in 2005, 2010 and 2015, using a composite indicator of under-five stunting or poverty

Risk by sex and residence



Lifetime cost of growth deficit in early childhood



functional difficulty

Children developmentally on-track

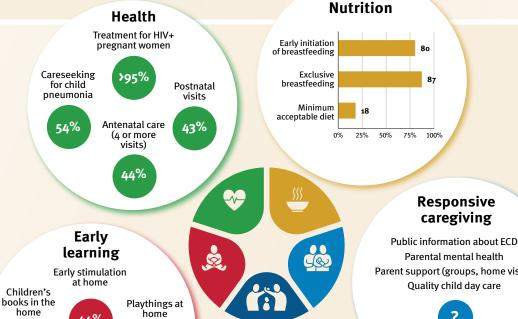


Support and services for early childhood development:

Nurturing care

Parents and caregivers need a facilitating environment of laws, policies, services and community support to assist them in providing their young children with nurturing care.

Facilitating environments



Security and safety



Responsive caregiving

Parental mental health Parent support (groups, home visits) Quality child day care

Comparative country data urgently

Policies							
None	<14	14 – <18	18 – <26	≥26			
Paid maternity leave (weeks)							
None	<14	14 – <18	18 – <26	≥26			
Paid paternity leave (weeks)							
Not	Slight	tly Mod	derately	Substantially			
International Code of Marketina of December 11, Cubatitutes (alianment)							

International Code of Marketing of Breastmilk Substitutes (alignment)

National minimum wage

Child and family social protection

International conventions

- Convention on the Rights of the Child
- Convention on the Rights of Persons with Disabilities
- CRC Optional Protocol on the Sale of Children, Child Prostitution and Child Pornography
- Hague Convention on Protection of Children and Cooperation in Respect of Intercountry Adoption

44%

Attendance in

early childhood education

13%

30%

1%