

Burundi

Countdown to 2030

Women's, Children's & Adolescents' Health

Demographics

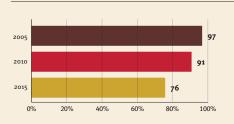
Population	12,255,429
Annual births	456,106
Children under 5	2,083,033 (17%)
Under-five mortality	E6/1 000

Threats to Early Childhood Development

Maternal mortality	548/100,000
Low birthweight	15%
Child poverty	86%
Violent discipline	86%

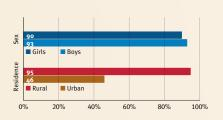
Adolescent birth rate	58/1,000
Preterm births	11%
Under-five stunting	58%
Inadequate supervision	42%

Young children at risk of poor development

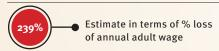


At risk in 2005, 2010 and 2015, using a composite indicator of under-five stunting or poverty

Risk by sex and residence



Lifetime cost of growth deficit in early childhood



Children with functional difficulty

Children developmentally on-track




Support and services for early childhood development:

Nurturing care

Parents and caregivers need a facilitating environment of laws, policies, services and community support to assist them in providing their young children with nurturing care.

Facilitating environments



learning

Early stimulation at home books in the home 58%

Children's

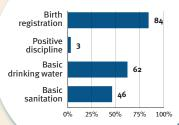
no

data

Attendance in early childhood education

Playthings at home





Responsive caregiving

Public information about ECD Parental mental health Parent support (groups, home visits) Quality child day care

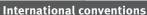
Comparative country data urgently

Policies							
None	<14	14 - <18	18 – <26	≥26			
Paid maternity leave (weeks)							
None	<14	14 - <18	18 - <26	≥26			
Paid paternity leave (weeks)							

Substantially Slightly Moderately Not International Code of Marketing of Breastmilk Substitutes (alignment)

National minimum wage

Child and family social protection



Convention on the Rights of the Child

Convention on the Rights of Persons with Disabilities

CRC Optional Protocol on the Sale of Children, Child Prostitution and Child Pornography

Hague Convention on Protection of Children and Cooperation in Respect of Intercountry Adoption